*e*Plus inc. Investor Presentation

P

February 2012

110

100

Safe Harbor Statement



Statements in this presentation, which are not historical facts, may be deemed to be "forward-looking statements." Actual and anticipated future results may vary due to certain risks and uncertainties, including, without limitation; possible adverse effects resulting from the recent financial crisis in the credit markets and general slowdown of the U.S. economy such as our current and potential customers delaying or reducing technology purchases, increasing credit risk associated with our customers and vendors, reduction of vendor incentive programs, the possibility of additional goodwill impairment charges, and restrictions on our access to capital necessary to fund our operations; the existence of demand for, and acceptance of, our products and services; our ability to adapt to changes in the IT industry and/or rapid change in product standards; our ability to hire and retain sufficient personnel; our ability to protect our intellectual property; our ability to raise capital and obtain non-recourse financing for our transactions; our ability to realize our investment in leased equipment; our ability to reserve adequately for credit losses; fluctuations in our operating results; and other risks or uncertainties detailed in the Company's Annual Report on Form 10-K for the fiscal year ended March 31, 2011 and other periodic filings with the Securities and Exchange Commission and available at the SEC's website at http://www.sec.gov.

We wish to caution you that these factors could affect our financial performance and could cause actual results for future periods to differ materially from any opinions or statements expressed with respect to future periods in any current statements. All information set forth in this presentation is current as of the date of this presentation and *e*Plus undertakes no duty or obligation to update this information.



Why Invest in ePlus

Phil Norton, CEO

EXCELLENCE THROUGH EXPERIENCE



*e*Plus provides technology solutions and IT products, specializing in advanced technology engineering services, leasing, and proprietary software, to automate the supply chain including spend analytics, procurement and asset management.

ePLUS Highlights (NASDAQ NGS: PLUS)

- + Revenues were \$958.0 million for TTM ending 12/31/11, up 15.6%.
- + Net earnings were \$2.81 per diluted share for TTM ending 12/31/11, down 0.2%
- + 756 employees (as of 12/31/2011) in 20+ offices nationwide
- + Diversification: 3 interrelated solution sets--technology, financing, & software
- + Certified by world's technology leaders

ePlus Strategy



+ Drive organic growth

- + Capture more spend within existing customer base
 - New technology solutions (eCloud)
 - Add-on sales and services
 - Leverage OneSource[©] to become our customer's preferred web portal for IT product searches, procurement, and supply chain management
- + Expand market share
 - TeleSales for new customers
 - Hire sales professionals

+ Explore accretive acquisitions

- Tuck-under within present market areas
- New territories/technologies
- + Expand professional services for advanced technologies
- Improve operating leverage with increased productivity/better systems



Business Overview

Mark Marron, COO

EXCELLENCE THROUGH EXPERIENCE

Business Overview



- + We deliver world-class IT solutions: integrating technology products and software from top manufacturers with long-term experience integrating multi-vendor solutions
- + We facilitate transaction flow by offering flexible lease financing and proprietary software, which provides multiple benefits to our customers
- + We have national direct sales and national engineering teams supported by inside sales and telesales personnel
- + We are certified with world's technology leaders:



HP Preferred Elite Partner (National)

+ Highest Level of Authorization

Cisco Gold DVAR (National)

- + Master Certified:
 - Unified Communications
 - Security
 - Video
- Managed Services
- + multiple ATPs

VMware National Premier Partner

 Highest Level of Authorization

Microsoft Gold Partner (National)

 National Systems Integrator

IBM Premier Business Partner

 Dell Direct Partner
 NetApp Star Partner
 Certified Engineers, Architects and Executives

Oracle Gold Partner

+ Sun SPA Executive Partner (National)

Diversified Customer Base



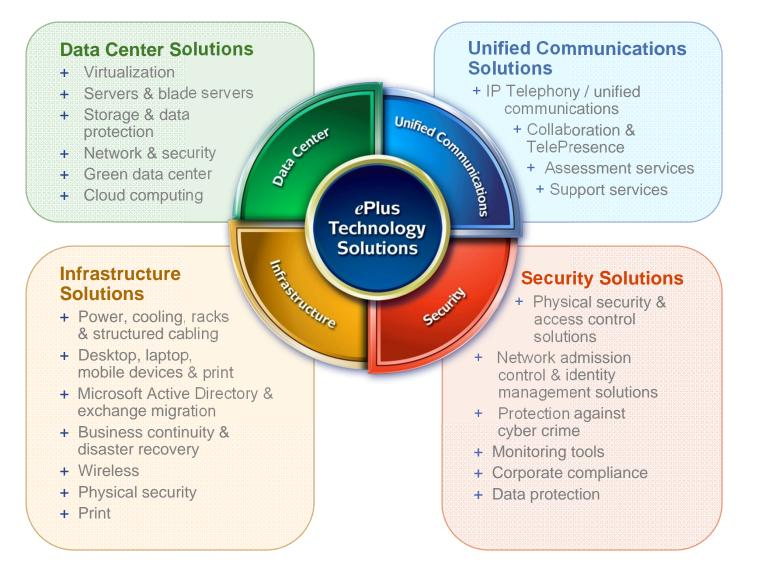
- + More than 1,500 customers in a variety of industries and geographies
 - Enterprise, commercial, state, local and federal governments, higher education, non-profits, healthcare, telecom
- + Large market opportunity to expand current client base
 - 50,000 potential commercial customers with annual revenues between \$20 million and \$2.5 billion



- + With locations all across the country, ePlus has a strong local presence and national exposure
 - 20+ office locations with regional centers in: CA, MA, MD, NC, NY, NJ, PA, TX, VA

Technology Solutions – Four Quadrants of Focus

$e^{{}^{\scriptscriptstyle +}}$



Vanticore Acquisition



+ Acquired Vanticore in January 2012

- Third acquisition in past 15 months
- Aligns with *e*Plus acquisition strategy seeking companies that complement or expand our business from a technology or geographic perspective

+ Strategic benefits:

- With expertise in Advanced Unified Communications, Collaboration, and Customer Contact Center solutions, ePlus gains enhanced Cisco Engineering delivery capabilities to complement its existing UC, Data Center, and Managed Services practices.
- Expanded portfolio of best-of-breed products from leading manufacturers to support critical business initiatives
- Solidify presence in New England with one of the largest engineering teams to serve the region

NCC Acquisition



+ Acquired NCC Networks (NCC) June 2011

- Second acquisition in past 12 months
- Aligns with *e*Plus acquisition strategy seeking companies that complement or expand our business from a technology or geographic perspective

+ Strategic benefits:

- Opportunity to provide a full suite of security offerings as a trusted advisor to customers. NCC's robust assessment practice helps protect customer networks and data against the latest security threats.
- Immediately gained certification and expertise in leading security vendors such as FireEye, CrossBeam, Blue Coat, and ArcSight
- Gained a Security Operations Center (SOC), which will be integrated with our Managed Services Center (MSC)
- Expansion opportunities in the Chicago metropolitan marketplace

ITI Acquisition



+ Acquired Interchange Technologies, Inc. (ITI) in November, 2010

- First acquisition completed in several years
- Aligns with *e*Plus acquisition strategy seeking companies that complement our business from a technology or geographic perspective

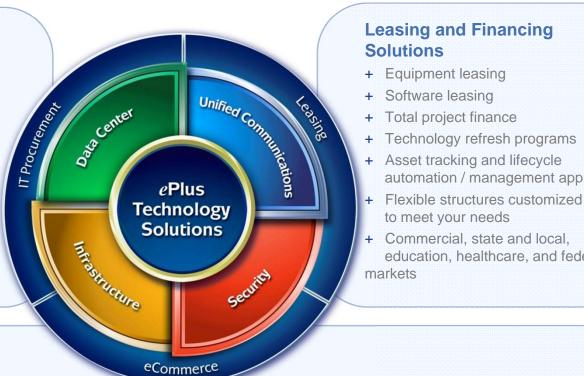
+ Strategic benefits:

- Opportunity to build a stronger visual communications and collaboration practice, as we now have the capability to design powerful video and distribution solutions around clients' specific needs for enhanced collaboration
- Immediately gained Tandberg Platinum Partner status
- Able to provide a single source for a full spectrum of solutions and services in the teleconferencing, audio and video, unified communications, and collaboration market space to meet our customers' diverse and growing business communications needs

Leasing & Supply Chain Solutions

IT Procurement

- + Expertise in high-transaction volume
- + Rapid response to customer requests, configurations, and quotes
- + Expert analysis of customer requirements
- Wide breadth of offerings +
- Expedited shipping +
- Contract management +
- Staging, deployment, and + project execution services



eCommerce Solutions

OneSource IT

- Online ordering and order tracking +
- Extensive ePlus catalog (500,000+ products) +
- Real-time price and availability +
- Contract compliance +
- Comprehensive reporting +

OneSource IT+

Source IT from ePlus catalog or catalogs from + any supplier

Software leasing

Total project finance

to meet your needs

Technology refresh programs

automation / management approach

education, healthcare, and federal

- IT portal to centralize IT spend
- Single ordering process
- Back office integration +
- Analysis of your IT spend +

13

Why Clients Choose *e*Plus

+ Our Focus on the Customer

 Our customer-centric, project management approach ensures customer satisfaction

+ Our Proprietary Software & Business Methods Reduce Costs

 Our web portal, OneSourceIT ©, helps streamline and optimize the supply chain for our clients

+ Our Team

 Industry leading engineers, account managers and inside sales representatives to support our clients

+ Our Complete Solution Set

 Comprehensive, end-to-end IT supply chain provider, including lifecycle management, world-class technology products and software, advanced engineering capabilities, managed services, supply chain logistics, sourcing, and financing



Financial Overview

Elaine Marion, CFO

Segment Results



+ Technology Segment (96% Rev)

Sales

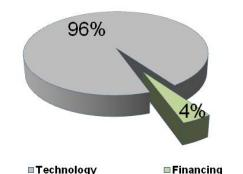
- For the year ended March 31, 2011 (FYE11), Cisco sales generated 43% of revenue; HP sales generated 16% of revenue
- Tiered mfg. incentive programs and rebates
- Broad range of product categories

Services

 Revenues are both project based as well as recurring managed services and staff augmentation

ePlus Software

 Revenues are primarily SAAS, annual maintenance, and services



FYE11 Segment Revenues

+ Financing Segment (4% Rev)

- Operating and direct finance lease revenue
- Ability to hold leases on balance sheet or syndicate debt and equity

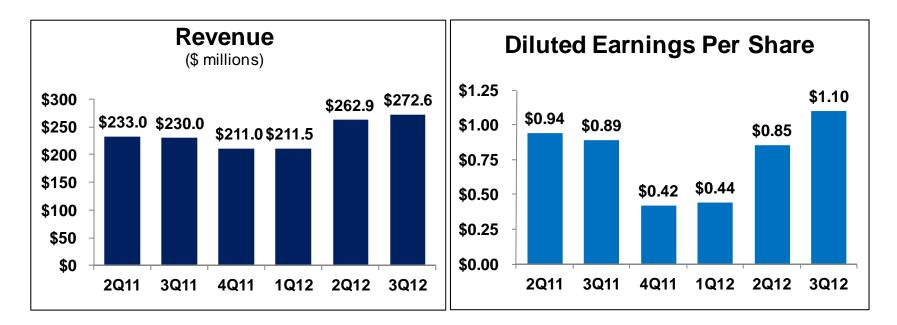
	Quarter Ended December 31, 2011					
	Technology			Finance		
	<u>2011</u>	<u>2010</u>		<u>2011</u>	<u>2010</u>	
	<u>\$</u>	<u>\$</u>	<u>%</u>	<u>\$</u>	<u>\$</u>	<u>%</u>
Revenue	262,646	220,914	18.9%	9,959	9,065	9.9%
PreTax Earnings	10,384	10,081	3.0%	4,050	3,223	25.7%

Segment PreTax Earnings (\$ millions)



Financial Results for the Quarter Ended December 31, 2011 (3Q12)

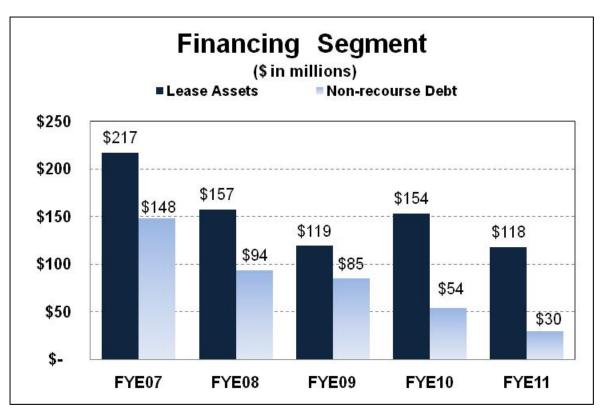
- Revenues totaled \$272.6 million, up 18.5% year-over-year
- Sales of product & services totaled \$260.9 million, up 19.2% year-over-year
- Gross margins on products & services totaled 14.8%, as compared to 15.5% in 3Q11
- Net earnings totaled \$8.7 million, or \$1.10 per diluted share, as compared to \$7.5 million, or \$0.89 per diluted share, for the quarter ended December 31, 2010
- For the nine months ended December 31, 2011:
 - Total revenue increased 14.6% to \$747.0 million
 - Net earnings were \$19.5 million, EPS was \$2.35 per diluted share, a 2.5% decrease



Balance Sheet

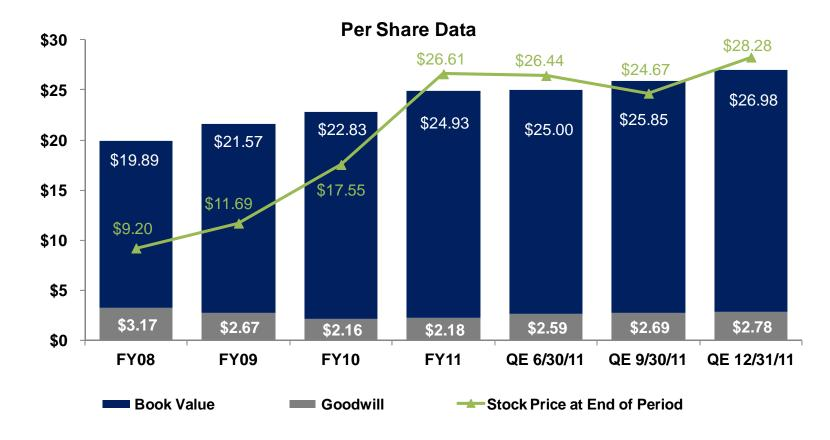


- + Strong Cash Position as of 12/31/2011
 - Cash and cash equivalents: \$54.1 million
 - Non-recourse debt: \$23.4 million
- + Uses of cash: Invest in human capital, high credit quality leases, acquisitions, and share repurchases



Shareholder's Equity and Share Price

- + Solid Financial Position (as of 12/31/2011)
 - Shareholders' equity: \$216.5 million
 - Book value: \$26.98 per share
 - Book value less goodwill: \$24.20 per share



Investment Summary

- + Large addressable market
 - CY 2012 forecast by Forrester Research:
 - \$1 trillion market for IT products and services spending in U.S., 6.6% growth
 - Highly fragmented: 50,000 potential middle market to larger companies with annual revenues between \$25 million and \$2.5 billion
- Diversified customer base: commercial, federal, and state/local governments and educational institutions ("SLED")
- + Differentiated business model serving entire IT lifecycle & process
- + Key industry partnerships (HP, Cisco, Microsoft, IBM, VMware, EMC, NetApp)
- + Deep expertise in key technologies
- + History of strong organic growth and successful acquisitions
- + Solid balance sheet with significant tangible net worth
- + National presence via direct sales force, supported by inside sales and telesales
- + Included in Russell 2000[®] Index and Russell 3000[®] Index

Contact Information



Kley Parkhurst, SVP ePlus inc. (703) 984-8150 investors@eplus.com

ePlus inc.13595 Dulles Technology DriveHerndon, VA 20171-3413(703) 984-8400www.eplus.com